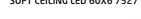
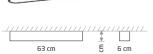
# SOFT CEILING LED 60X6 7527



SOFT CEILING LED 60X6

IxLED TUBE T8, max 11W, included



painted aluminum, plastic PMMA

SOFT CEILING LED 90X6 7533

95 cm

7546 7533

SOFT CEILING LED 90X6

1xLED TUBE T8, max 16W, included

painted aluminum, plastic PMMA

7540 7527







# SOFT CEILING LED 60X20 7526























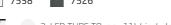






















SOFT WALL LED 90X6 7534

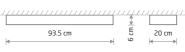
SOFT WALL LED 60X6 7541













| SOFT CEILING LED 90X20         |
|--------------------------------|
| painted aluminum, plastic PMMA |



# SOFT CEILING LED 60X60 7530

# SOFT CEILING LED 120X6 7524

6 cm

| 4 | /////////////////////////////////////// | 1/// |       |
|---|---|------|-------|
|   | 125 cm                                  | 6 CM | 6 cm  |
|   |   |      | 13 61 |

# SOFT CEILING LED 120X6 painted aluminum, plastic PMMA

7536 7524

1xLED TUBE T8, max 22W, included



63 cm 63 cm

> SOFT CEILING LED 60X60 painted aluminum, plastic PMMA





# Size Power Colour temp. Luminous flux Name Beam a LED TUBE T8 60 cm 120° 11W LED 3000K 1700 lm LED TUBE T8 120° 90 cm 16W LED 3000K 2300 lm LED TUBE T8 120 cm 22W LED 3000K 3200 lm 120°

WHITE P004 RAL 9003 GRAPHITE P010 RAL 7016

# SOFT WALL LED 60X6 painted aluminum, plastic PMMA

| 7541 | 7528 |
|------|------|
| /541 | /528 |

1xLED TUBE T8, max 11W, included



# SOFT WALL LED 90X6

# painted aluminum, plastic PMMA

| 7548 | 7534 |
|------|------|
|      |      |

1xLED TUBE T8, max 16W, included

| ngle | Colour<br>Rendering<br>Index (CRI) | Input                   | Power factor | Lifetime | Material    |
|------|------------------------------------|-------------------------|--------------|----------|-------------|
| 0    | ≥80                                | ~220-230 V,<br>50/60 Hz | >0,5         | 30000h   | CLEAR GLASS |
| •    | ≥80                                | ~220-230 V,<br>50/60 Hz | >0,5         | 30000h   | CLEAR GLASS |
| 0    | ≥80                                | ~220-230 V,<br>50/60 Hz | >0,5         | 30000h   | CLEAR GLASS |
|      |                                    |                         |              |          |             |

Nowodvorski